The Tors Tavistock







The Tors Tavistock

A taste of local life
















Welcome to The Tors

This exciting new development is in historic Tavistock, a West Devon stannary town for the tin mining industry and now a lively centre just 15 miles from the port city of Plymouth. Sitting beside the pretty River Tavy and within easy reach of Dartmoor National Park, Tavistock is a popular market town with world heritage status and a rich history.

Today its range of independent shops sits alongside the 900-year-old pannier market. With pubs, restaurants, leisure and sports facilities, as well as schools, health centres and supermarkets, Tavistock offers everything you need.

At The Tors, you'll find a stunning selection of 2, 3, 4 and 5 bedroom homes, all carefully designed to suit the needs of modern living. So if you're looking for a quality new home in a sought-after location, your search ends here.

Getting around

The Tors is just off the A390 Callington Road, just over a mile from the town centre and close to the A386 for Yelverton, six miles away and Plymouth, 15 miles. From Plymouth the A38 takes you west to Cornwall. The M5 at Exeter is 40 miles away via the A386 and A30. For train services to Plymouth and Exeter, Gunnislake Railway Station, is less than five miles away along the A390. For air travel Exeter Airport is 47 miles away and there are ferries from Plymouth.

A trip to the shops

For supermarket shopping choose from a Tesco superstore, a Lidl, or Morrisons, all less than a mile away. There's also a Spar convenience store about half a mile away. In Tavistock you'll find one of the best Farmers' Markets in the South West, plus the historic Pannier Market – home to independent traders and hidden gems. The town is bursting with unique shops and boutiques selling books, clothing, crafts, outdoor equipment, antiques, food and jewellery. Take a trip to Plymouth and explore Drake Circus,

Jack Wills. The city centre offers a mix of independent and High Street stores and the 150-stall Plymouth Market is packed with fresh fish and food and drink stalls. Taking time out Tavistock and the surrounding area is full of things to do from canoeing down the River Tamar, trekking across Dartmoor National Park, or enjoying live music at Tavistock Wharf. There are clubs for golf, football and rugby, and for fitness fans there's a leisure centre and a swim centre. Yelverton Cinema offers the latest films and you can walk or cycle along scenic Drake's Trail. Discover centuries of history linked to Tavistock Abbey with a guided tour by a local historian. At Morwellham Quay you'll find a living museum on the River Tamar and the impressive National Trust Cotehele Tudor House is also close by. In Plymouth the Royal William Yard boasts the largest collection of Grade 1 listed military buildings in Europe.

There are a number of pre-schools within easy reach of The Tors and the Tavistock Community Primary School is less than a mile away. There are two other primary schools in the town, Whitchurch Community Primary and St Rumon's Church of England Infants School. St Rumons is part of the Tavistock Church School's Federation that includes St Peter's Church of England Junior School. For senior pupils Tavistock College is an Academy catering for 11 to 18-year-olds. The independent Mount Kelly is a mixed boarding and day school for pupils aged from 3 to 18-years-old.

with more than 70 top brands such as M&S, Joules and

Education

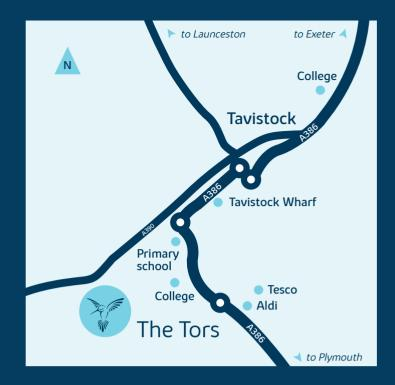
The Tors 35 Brook Street, Tavistock PL19 OHE

From Exeter

- From Exeter head East on the A30 for 25 miles
- Leave the A30 at the exit signposted Tavistock/Plymouth and head left on the A386
- Follow the A386 for 12 miles until you approach Tavistock and continue straight at the first roundabout
- At the next roundabout turn right, signposted Plymouth/ Town Centre
- At the next roundabout continue straight, following town centre
- Turn right into Duke Street, leading to Brook Street
- The Bovis Homes shop is 150 meters ahead on the right

From Plymouth

- From Plymouth head North on the A386 for 7 miles towards Yelverton
- At the roundabout take the first exit, staying on the A386 towards Tavistock
- Stay on the A386 for 4 miles
- As you approach Tavistock, continue straight at the first three roundabouts, staying on the A386
- At the fourth roundabout turn right, signposted Town Centre
- Continue 1/2 mile to the next roundabout & turn left, following town centre
- Turn right into Duke Street, leading to Brook Street
- The Bovis Homes shop is 150 meters ahead on the right





When you have finished with this leaflet please recycle it.

Cover photograph of Tavistock. Not view from the development. The streetscene shown above has been produced for illustrative purposes only, please check the details of the homes you are interested in with the sales advisor.

Bovis Homes Limited, Countryside Partnerships South West region Camberwell House, Grenadier Road, Exeter Business Park, Exeter Devon EXI 3QF. Telephone: 0800 9755 946

Produced by the Vistry Group Design Studio. OTAVI DS02592 / 01.23





The Tors Tavistock

Development plan





The Tors



This plan has been produced for home identification purposes only and is not to scale. The development layout, landscaping and tenure of all dwellings may be subject to change throughout the course of the development. Finishes and materials may vary from those shown on the plan. Please check the details of your chosen plot and house type with the sales consultant. Development layout plan correct at time of production.

The streetscene shown has been produced for illustrative purposes only, please check the details of the homes you are interested in with the sales consultant.

Bovis Homes Limited, South West region Heron Road, Sowton Industrial Estate, Exeter, Devon EX2 7LL. Telephone: 01392 344 700

Produced by the Vistry Group Design Studio. DTAV1 DS07608 / 010.23





The Buckthorn

2 bedroom home

LiveWest



The Buckthorn 2 bedroom home

metres	feet / inches
3.90 x 2.03	12' 10" x 6' 8"
4.54 x 4.05	14' 11" x 13' 4"
4.64 x 2.96	15' 3" x 9' 9"
4.04 x 3.04	13' 3" x 10' 0"
	3.90 x 2.03 4.54 x 4.05 4.64 x 2.96

The Buckthorn | XF201A 01 vt OTAV1 |

This floorplan has been produced for illustrative purposes only. Room sizes shown are between arrow points as indicated on plan. The dimensions have tolerances of \star or -50mm and should not be used other than for general guidance. If specific dimensions are required, enquiries should be made to the sales consultant.

 Alternative layout to plot 352 only. Please see sales consultant for further details.

ovn	oven	ffzs	fridge freezer space
h	hob	cup'd	cupboard
WS	washing machine space	< >	measuring points

Please refer to the sales consultant for specific plot details as the illustrations shown are computer generated impressions of how the property may look so are indicative only. External details or finishes may vary on individual plots and homes may be built in either detached or attached styles depending on the development layout. Exact specifications, window styles and whether a property is left or right handed may differ from plot to plot.

The floorplans shown are not to scale. Measurements are based on the original drawings. Slight variations may occur during construction.

Produced by the Vistry Group Design Studio.

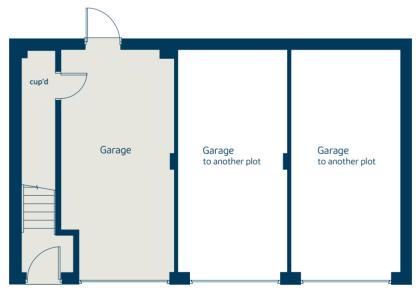
When you have finished with this leaflet please recycle it.

OTAV1 DS02592 / 01.23



First floor









The Poplar 3 bedroom home

LiveWest



The Poplar

3 bedroom home

Ground floor	metres	feet / inches
Kitchen / dining area	4.74 x 4.46	15' 6" x 14' 7"
Study	2.57 x 2.13	8' 5" x 6' 11"
First floor		

Sitting room	4.74 x 3.43	15' 6" x 11' 3"
Bedroom 3	4.74 x 2.57	15' 6" x 8' 5"

Second floor

Bedroom 1	4.74 x 3.46	15' 6" x 11' 4"
Bedroom 2	4.74 x 2.54	15' 6" x 8' 4"

The Poplar | X310 01 OTAV1 |

This floorplan has been produced for illustrative purposes only. Room sizes shown are between arrow points as indicated on plan. The dimensions have tolerances of + or -50mm and should not be used other than for general guidance. If specific dimensions are required, enquiries should be made to the sales consultant.

* Windows apply to selected plots only. Please see sales consultant for further details.

ovn	oven	ffzs	fridge freezer space
0011	oven	1125	indge neezer space
h	hob	cup'd	cupboard
ds dishwasher	space	* >	measuring points
ws washing machine	space		

Please refer to the sales consultant for specific plot details as the illustrations shown are computer generated impressions of how the property may look so are indicative only. External details or finishes may vary on individual plots and homes may be built in either detached or attached styles depending on the development layout. Exact specifications, window styles and whether a property is left or right handed may differ from plot to plot.

The floorplans shown are not to scale. Measurements are based on the original drawings. Slight variations may occur during construction.

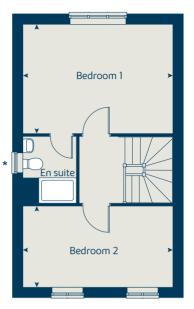
Produced by the Vistry Group Design Studio.

When you have finished with this leaflet please recycle it.

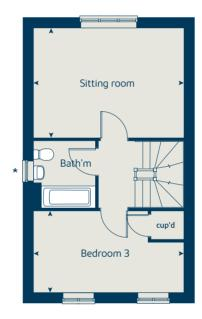
OTAVI DS02592 / 01.23

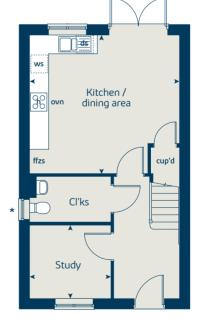
Bovis Homes

Second floor



First floor









The Spruce B 3 bedroom home

LiveWest



The Spruce B 3 bedroom home

Ground floor	metres	feet / inches
Kitchen	3.23 x 2.69	10' 7" x 8' 9"
Dining area	3.14 x 2.30	10' 3" x 7' 6"
Sitting room	5.53 x 3.32	18' 1" x 10' 10"

First floor

Bedroom 1	3.39 x 3.33	11' 1" x 10' 11"
Bedroom 2	3.61 x 3.18	11' 10" x 10' 5"
Bedroom 3	3.61 x 2.25	11' 10" x 7' 4"

The Spruce B | X307B (IF) 01 OTAV1 |

This floorplan has been produced for illustrative purposes only. Room sizes shown are between arrow points as indicated on plan. The dimensions have tolerances of + or -50mm and should not be used other than for general guidance. If specific dimensions are required, enquiries should be made to the sales consultant.

ovn	oven	ffzs	fridge freezer space
h	hob	cup'd	cupboard
ds	dishwasher space	< >	measuring points
WS	washing machine space		

Please refer to the sales consultant for specific plot details as the illustrations shown are computer generated impressions of how the property may look so are indicative only. External details or finishes may vary on individual plots and homes may be built in either detached or attached styles depending on the development layout. Exact specifications, window styles and whether a property is left or right handed may differ from plot to plot.

The floorplans shown are not to scale. Measurements are based on the original drawings. Slight variations may occur during construction.

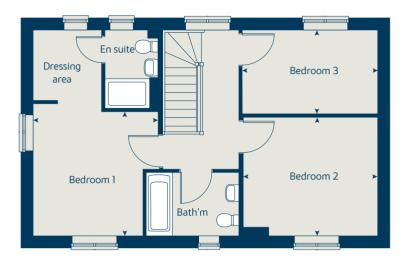
Produced by the Vistry Group Design Studio.

When you have finished with this leaflet please recycle it.

OTAVI DS02592 / 01.23

Bovis Homes

First floor









The Spruce V1 3 bedroom home

LiveWest



The Spruce V1 3 bedroom home

3.23 x 2.69	10' 7" x 8' 9"
3.14 x 2.30	10' 3" x 7' 6"
5.53 x 3.32	18' 1" x 10' 10"
	3.14 x 2.30

First floor

Bedroom 1	3.39 x 3.33	11' 1" x 10' 11"
Bedroom 2	3.61 x 3.18	11' 10" x 10' 5"
Bedroom 3	3.61 x 2.25	11' 10" x 7' 4"

The Spruce | X307V1 (IF) 01 OTAV1 |

This floorplan has been produced for illustrative purposes only. Room sizes shown are between arrow points as indicated on plan. The dimensions have tolerances of \star or -50mm and should not be used other than for general guidance. If specific dimensions are required, enquiries should be made to the sales consultant.

ovn	oven	ffzs	fridge freezer space
h	hob	cup'd	cupboard
ds	dishwasher space	< >	measuring points
WS	washing machine space		

Please refer to the sales consultant for specific plot details as the illustrations shown are computer generated impressions of how the property may look so are indicative only. External details or finishes may vary on individual plots and homes may be built in either detached or attached styles depending on the development layout. Exact specifications, window styles and whether a property is left or right handed may differ from plot to plot.

The floorplans shown are not to scale. Measurements are based on the original drawings. Slight variations may occur during construction.

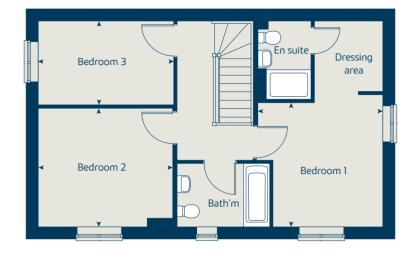
Produced by the Vistry Group Design Studio.

When you have finished with this leaflet please recycle it.

OTAVI DS02592 / 01.23

Bovis Homes

First floor









The Spruce V2 3 bedroom home

LiveWest



The Spruce V2 3 bedroom home

Ground floor	metres	feet / inches
Kitchen	3.23 x 2.69	10' 7" x 8' 9"
Dining area	3.14 x 2.30	10' 3" x 7' 6"
Sitting room	5.53 x 3.32	18' 1" x 10' 10"

First floor

Bedroom 1	3.39 x 3.33	11' 1" x 10' 11"
Bedroom 2	3.61 x 3.18	11' 10" x 10' 5"
Bedroom 3	3.61 x 2.25	11' 10" x 7' 4"

The Spruce | X307V2 (IF) 01 OTAV1 |

This floorplan has been produced for illustrative purposes only. Room sizes shown are between arrow points as indicated on plan. The dimensions have tolerances of + or -50mm and should not be used other than for general guidance. If specific dimensions are required, enquiries should be made to the sales consultant.

ovn	oven	ffzs	fridge freezer space
h	hob	cup'd	cupboard
ds	dishwasher space	< >	measuring points
WS	washing machine space		

Please refer to the sales consultant for specific plot details as the illustrations shown are computer generated impressions of how the property may look so are indicative only. External details or finishes may vary on individual plots and homes may be built in either detached or attached styles depending on the development layout. Exact specifications, window styles and whether a property is left or right handed may differ from plot to plot.

The floorplans shown are not to scale. Measurements are based on the original drawings. Slight variations may occur during construction.

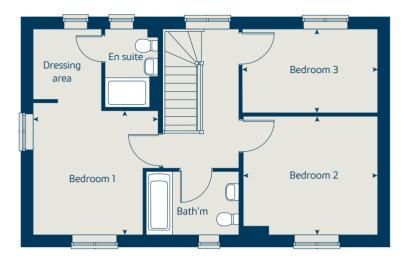
Produced by the Vistry Group Design Studio.

When you have finished with this leaflet please recycle it.

OTAVI DS02592 / 01.23

Bovis Homes

First floor









The Cypress 3 bedroom home

LiveWest



The Cypress 3 bedroom home

Ground floor	metres	feet / inches
Kitchen / dining area	5.52 x 3.12	18' 1" x 10' 2"
Sitting room	4.33 x 3.40	14' 2" x 11' 1"

First floor

Bedroom 1	4.09 x 3.28	13' 5" x 10' 9"
Bedroom 2	3.28 x 2.77	10' 9" x 9' 1"
Bedroom 3	3.54 x 2.16	11' 7" x 7' 1"

The Cypress | X308 (IF) 01 OTAV1 |

This floorplan has been produced for illustrative purposes only. Room sizes shown are between arrow points as indicated on plan. The dimensions have tolerances of + or -50mm and should not be used other than for general guidance. If specific dimensions are required, enquiries should be made to the sales consultant.

* Utility door applies to selected plots only. Please see sales consultant for further details.

ovn	oven	ffzs	fridge freezer space
h	hob	cup'd	cupboard
ds	dishwasher space	< >	measuring points
ws	washing machine space		

Please refer to the sales consultant for specific plot details as the illustrations shown are computer generated impressions of how the property may look so are indicative only. External details or finishes may vary on individual plots and homes may be built in either detached or attached styles depending on the development layout. Exact specifications, window styles and whether a property is left or right handed may differ from plot to plot.

The floorplans shown are not to scale. Measurements are based on the original drawings. Slight variations may occur during construction.

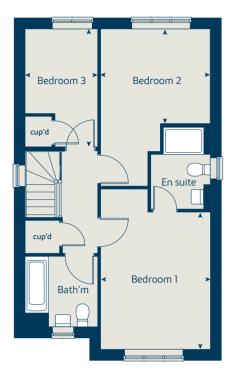
Produced by the Vistry Group Design Studio.

When you have finished with this leaflet please recycle it.

OTAVI DS02592 / 01.23

Bovis Homes

First floor









The Birch 5 bedroom home

LiveWest



The Birch 5 bedroom home

Ground floor	metres	feet / inches
Kitchen	3.94 x 3.71	12' 11" x 12' 2"
Family / dining area	5.42 x 3.51	17' 9" x 11' 6"
Sitting room	4.17 x 3.61	13' 8" x 11' 10"
Study / dining room	3.41 x 3.00	11' 2" x 9' 10"

First floor

Bedroom 1	3.62 x 3.51	11' 10" x 11' 6"
Bedroom 2	3.92 x 2.90	12' 9" x 9' 6"
Bedroom 3	3.06 x 2.82	10' 0" x 9' 3"
Bedroom 4	2.98 x 2.83	9' 9" x 9' 3"
Bedroom 5	3.00 x 2.83	9' 10" x 9' 3"

The Birch | X518 (IF) 01 OTAV1 |

This floorplan has been produced for illustrative purposes only. Room sizes shown are between arrow points as indicated on plan. The dimensions have tolerances of + or -50mm and should not be used other than for general guidance. If specific dimensions are required, enquiries should be made to the sales consultant.

ovn	oven	ldr	larder
h	hob	cyl	hot water cylinder
dw	dishwasher	w	wardrobe
ws	washing machine space	cup'd	cupboard
ffzr	fridge freezer	< >	measuring points
	5		

Please refer to the sales consultant for specific plot details as the illustrations shown are computer generated impressions of how the property may look so are indicative only. External details or finishes may vary on individual plots and homes may be built in either detached or attached styles depending on the development layout. Exact specifications, window styles and whether a property is left or right handed may differ from plot to plot.

The floorplans shown are not to scale. Measurements are based on the original drawings. Slight variations may occur during construction.

Produced by the Vistry Group Design Studio.

When you have finished with this leaflet please recycle it.

OTAVI DS02592 / 01.23

Bovis Homes

First floor



Ground floor





MIX



The Yew 5 bedroom home

LiveWest



The Yew 5 bedroom home

Ground floor	metres	feet / inches
Kitchen	3.71 x 3.17	12' 2" x 10' 4"
Family / dining area	4.74 x 3.17	15' 6" x 10' 4"
Sitting room	4.69 x 3.17	15' 4" x 10' 4"
Study	3.17 x 1.76	10' 4" x 5' 9"

First floor

Bedroom 1	4.18 x 3.73	13' 8" x 12' 2"
Bedroom 3	4.20 x 3.23	13' 8" x 10' 7"
Bedroom 5	2.92 x 2.27	9' 6" x 7' 5"

Second floor

Bedroom 2	6.04 x 3.23	19' 9" x 10' 7"
Bedroom 4	3.73 x 3.47	12' 2" x 11' 4"

The Yew | X519 01 OTAV1 |

This floorplan has been produced for illustrative purposes only. Room sizes shown are between arrow points as indicated on plan. The dimensions have tolerances of + or -50mm and should not be used other than for general guidance. If specific dimensions are required, enquiries should be made to the sales consultant.

oven	ldr	larder
hob	w	wardrobe
dishwasher	cup'd	cupboard
washing machine space	cyl	hot water cylinder
fridge freezer	< >	measuring points
	hob dishwasher washing machine space	hob w dishwasher cup'd washing machine space cyl

Please refer to the sales consultant for specific plot details as the illustrations shown are computer generated impressions of how the property may look so are indicative only. External details or finishes may vary on individual plots and homes may be built in either detached or attached styles depending on the development layout. Exact specifications, window styles and whether a property is left or right handed may differ from plot to plot.

The floorplans shown are not to scale. Measurements are based on the original drawings. Slight variations may occur during construction.

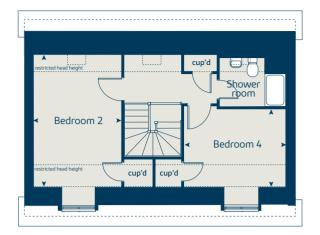
Produced by the Vistry Group Design Studio.

When you have finished with this leaflet please recycle it.

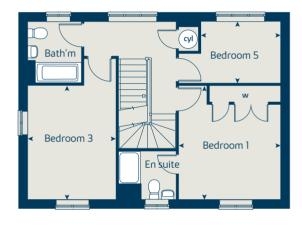
OTAVI DS02592 / 01.23



Second floor



First floor











The Lime 5 bedroom home

LiveWest A home for everyone



The Lime 5 bedroom home

Ground floor	metres	feet / inches
Kitchen	4.24 x 3.93	13' 10" x 12' 10"
Family / dining area	3.77 x 3.58	12' 4" x 11' 8"
Sitting room	5.39 x 3.86	17' 8" x 12' 7"
Dining room	3.86 x 2.78	12' 7" x 9' 1"
Study	3.58 x 2.55	11' 8" x 8' 4"

First floor

4.05 x 3.76	13' 3" x 12' 3"
4.05 x 3.52	13' 3" x 11' 6"
3.26 x 3.24	10' 7" x 10' 6"
3.55 x 2.26	11' 7" x 7' 4"
2.83 x 2.64	9' 3" x 8' 7"
	4.05 x 3.52 3.26 x 3.24 3.55 x 2.26

The Lime | X520 (IF) 01 OTAV1 |

This floorplan has been produced for illustrative purposes only. Room sizes shown are between arrow points as indicated on plan. The dimensions have tolerances of + or -50mm and should not be used other than for general guidance. If specific dimensions are required, enquiries should be made to the sales consultant.

① Alternative rear door layout applies to plots 269, 365, 366 and 370 only. Please see sales consultant for further details.

ovn	oven	cyl	hot water cylinder
h	hob	w	wardrobe
dw	dishwasher	cup'd	cupboard
ws	washing machine space	< >	measuring points
ffzr	fridge freezer		

Please refer to the sales consultant for specific plot details as the illustrations shown are computer generated impressions of how the property may look so are indicative only. External details or finishes may vary on individual plots and homes may be built in either detached or attached styles depending on the development layout. Exact specifications, window styles and whether a property is left or right handed may differ from plot to plot.

The floorplans shown are not to scale. Measurements are based on the original drawings. Slight variations may occur during construction.

Produced by the Vistry Group Design Studio.

When you have finished with this leaflet please recycle it.

OTAV1 DS08098 / 11.23

Bovis Homes

First floor







The Tors Tavistock

Specification





Bedrooms

Built-in wardrobe(s) to bedroom 1 (with shelf and rail)
Doors and Windows

Front door with multi-point security locking system and security chain

Chrome front door numbers

PVCu double glazing to windows

Double glazed PVCu French doors

Powder coated aluminium double glazed bi-fold doors Internal doors to be Cottage style pre-primed with Brass Satin finish handles

Paving outside French / bi-fold door and path to garage personnel door

(where applicable)

General

. .

. .

.

.

.

White painted walls and smooth white ceilings

Combined usb / double sockets in kitchen and bedroom 1

Multi-media point in living room

TV point to bedroom 1 and family room (where applicable)

Master telephone socket (plus to study where shown)

Gas central heating with wall mounted combi-boiler, programme selector and room thermostat(s)

Gas central heating with wall mounted boiler and separate hot water cylinder, programme selector and room thermostat(s)

Thermostatic valves to all radiators (with the exception of rooms with separate thermostat control)

Fitted external tap

External light fitted to front porch and wiring for external light to rear door

Mains Operated Doorbell (push), Satin Chrome finish

Mains wired smoke detectors with battery back-up

Battery powered Carbon Monoxide detector (wall mounted) to be provided for each floor

Power and lighting to 'on plot' garage (where applicable)

Enclosed fenced rear garden, and garden gate (where applicable).

Landscaped front gardens

Log burner - where flue installed

NHBC Buildmark cover

First two years' customer service support from Bovis Homes

* Subject to stage of construction Fitted as standard - included in the property

The Tors Tavistock

Use this guide to see what features are included in your new home. Your sales consultant will be happy to discuss the Select range of extras available.

· •		υF	F	F	F	H	F	4	F	F	F	F	m	F	F	0	
																	Kitchen
					•		•]				Choice of Standard fitted kitchen (doors and worktops)
•	•																Choice of Premium fitted kitchen (doors and worktops)
														•	•		Stainless steel sink and drainer (single bowl) with chrome mixer tap
•	•		•	•	•		•		•	•	•	•					Stainless steel sink and drainer (single and a half bowl) with chrome mixer tap
•	•		•							•	•						Stainless steel sink and drainer (single bowl) with chrome mixer tap in utility
									•	•	•	•		•	•		Hotpoint hob (60cm) with built-in single underoven, with stainless steel splashback and curved glass chimney hood
			•	•	•		•										Hotpoint hob (75 cm) with built-in double high level oven, with glass splashback and curved glass chimney hood
	-	-															Bosch (75cm) hob with built-in double oven at high level, with glass splashback and stainless steel pyramid chimney hood
•																	Bosch (75cm) hob with two built-in single ovens at high level, with glass splashback and stainless steel chimney hood
•	•	•	•	•	•	-	•		•	•	•	•		•	•		Downlights in white finish
			•	•	-	-	•		•	-	-	•		-	•		Pre-wired for under-unit lighting option
-	•	•															LED under-unit flexible strip lighting
									•	•	•	•			•		Fridge / freezer space
•	•	•	•	•	•	-	•						1				Integrated (Indesit) 50 / 50 fridge freezer
			•	-			•		•	-	-	•		-	•		Space for integrated dishwasher with plumbing and electrics (inc. removable base unit)
-		•															Integrated (Indesit) dishwasher
•	•	•	•		•					•	•						Space for washing machine with plumbing and electrics in utility
				•		-	•		•			•		•	•		Space for washing machine with plumbing and electrics in kitchen
																	Bathrooms and en suite(s)
									•	•	•	•]		•		Ideal Standard contemporary white Studio Echo sanitary ware suite
•	-	•	•	•	•	•	•										Ideal Standard contemporary white Concept Air sanitary ware suite with Aqua blade WC technology
•	•	•	•	•	•	-	•		•	•	•	•		•	•		Ideal Standard close coupled WC to cloakroom
•	•	•	•	•	•	-	•		•	•	•	•		•			Ideal Standard low profile shower tray with glass enclosure
•	•	•	•	•	•	-	•		•		•	•		•			Handheld hair wash attachment
															•		Shower over the bath
•	•	-	•														Walk in shower in en suite to selected bedrooms
																	En suite bath to bedroom 1
			-	-	-	-	-			-	-	•		-	•		Choice of standard Porcelanosa wall tiling (splashback, half-height over bath, and full-height to shower cubicle)*
•	-	•															Choice of standard Porcelanosa wall tiling (half-height to walls with fitted sanitary ware, half-height over bath, and full-height to shower cubicle)*
-	•	•	•	•	•	-	•		•	•	•	•		•	•		Shaver socket / toothbrush charger to main en suite
-	•	•	•	•	-	-	•		•	-	-	•		-	•		Chrome bezel LED bulkhead to bathroom and en suite(s)
-	•	-	•	•	•	•	•										Chrome towel warmer in bathroom and en suite(s)

Buckth

he Holly

he Hazel

Cypre

Poplar

he Alder





The Buckthorn	The Holly	3 bedroom	The Hazel	The Cypress	The Spruce	The Poplar	4 bedroom	The Juniper	The Chestnut	The Aspen	The Willow	The Alder	5 bedroom	The Birch	The Yew	The Lime	
]	•	•	•	•	•		•	•	•	
		,															
 •	-		•	-	-	-]	•	-	•	-	•		•	•	•	
-	-		-	-	-	-		•	•	•	•	•		•	•	•	
	•		-	•	-	•		-	•	-	•	•		•	•	•	
	-		-	•	-	•			•						•		
								_	_		_	_		_			

•	•	•	•	•
•	•	•	•	•
•	•	•	•	•
•	•	•	•	•
	•	•	•	•
•	•	•	•	•
•	•	•	•	•
•	•	•	•	•
•	•	•	•	•
•	•	•	•	•
	•	•	•	•
•	•	•	•	•
•	•	•	•	•
•	-	-	-	-
•	•	•	•	•
•	•	•	•	•
•	•	•	•	•

•	•	•	•	•
•	•	•	•	•
•	•	•	•	•
	•	•	•	•
-	•	•	•	•
•	•	•	•	
				-
-	•	•	•	-
-	•	•	•	•
	•	•	•	•
-	•	•	•	•
•	•	•	•	•
•	•	•	•	•
-	•	•	•	•
-	•	•	•	-
-	•	•	•	•
-	•	•	•	•
-	•	•	•	•

-	•	•
-	-	•
-	•	•
-	•	•
-	•	•
-	•	•
-	•	•
•	•	•
-	•	•
•	-	•
•	•	•
-	•	-
•	•	-
•	•	•
•	-	•
		•
•	•	•

So much choice...

Part of the excitement of buying a new home is the thrill of being the first person to live in the property and having a brand new contemporary kitchen and modern bathroom. Our premium brand partners ensure that all of our fixtures and fittings comply with the latest Government building regulations and only branded appliances are installed in your new home.

Once you know what specification comes included, you'll have a choice from our specially selected tiles for your kitchen and bathrooms, as well as kitchen worktops and cupboard doors. You can then use the Bovis Homes **Select** brochure to add the finishing touches to your home to make it extra special for you!

From personalising your bathrooms with stunning ceramics, or adding smooth sliding wardrobes to your master bedroom, there are a wide range of additional options and upgrades available.

The availability of items is subject to the stage of build, and can vary by development and house type. Our sales consultants will be happy to provide guidance.









When you have finished with this leaflet please recycle it.

The specification shown in this leaflet is correct at the time of going to press. Bovis Homes is continually reviewing and updating the specification on all housetypes and therefore reserves the right to change specification details. Photographs depict a typical Bovis Homes interior and may include optional upgrades. For full details regarding current specification and finishes, for the plots you are interested in, please refer to our sales consultant.

Produced by the Vistry Group Design Studio

OTAVI DS02592 / 09.22

